# **FLEXIDOME HD 1080p HDR VR**

www.boschsecurity.com





The high dynamic range FLEXIDOME HD 1080p VR dome camera combines intelligence with adaptive video processing to bring you high performance content-based imaging in any security or surveillance scenario, day or night.

The aesthetic vandal resistant housing makes the camera suitable for indoor or outdoor installation.

### Functions

### **High Dynamic Range**

The High Dynamic Range (HDR) of the camera means that you can view details in the bright and the dark areas of a scene at the same time. HDR is based on a dual exposure process that captures more details in highlights and shadows even under challenging lighting conditions. The result is that you can distinguish objects and features easily.

### **Content-based Imaging Technology**

Content-Based Image Technology (C-BIT) is used to radically improve image quality in all lighting conditions and to identify areas for enhanced processing. The camera examines the scene using intelligent video analytics and provides feedback to retune the image processing. This provides better detail in the areas that matter and better all-round



- High Dynamic Range to see details in bright and dark areas simultaneously
- Content-based scene analysis optimizes the image processing
- Intelligent noise reduction reduces bandwidth and storage requirements by up to 30%
- Aesthetic vandal-resistant enclosure, suitable for indoor or outdoor applications
- Easy to install with auto zoom/focus SR lens, wizard and pre-configured modes

performance. The intelligent Automatic Exposure (iAE) technology, for example, allows you to view moving objects in bright and dark areas of a scene.

### Low bandwidth consumption

The intelligent Dynamic Noise Reduction (iDNR) actively analyzes the contents of the scene to reduce bandwidth and storage requirements. This removes noise artifacts so effectively that compression efficiency is very high (up to 30% improvement). This results in reduced-bandwidth streams that still retain a high image quality and smooth motion. The camera provides the most usable image possible by cleverly optimizing the detail-to-bandwidth ratio via temporal and spatial noise filtering.

Area-based encoding reduces unnecessary bandwidth. Compression parameters for up to eight user-definable regions can be set. This allows uninteresting regions to be highly compressed, thus lowering bandwidth consumption and storage requirements. Important regions can be tuned for best image quality, thus allowing the user to allocate bandwidth to important parts of the scene.

### **Flexible lens choice**

The camera comes with a choice of AVF (Automatic Varifocal) lenses for easy installation. These SR (Super Resolution) lenses have an advanced iris design to ensure that the high resolution HD sensor produces the sharpest image possible, even in the corners.

### Simple installation

The camera has a very intuitive user interface that allows fast and easy configuration. Six configurable user modes are provided with the best settings for a variety of applications:

- Indoor general day-to-night changes without sun highlights and street lighting
- **Outdoor** general day-to-night changes with sun highlights and street lighting
- Motion monitoring traffic or fast moving objects; motion artifacts are minimized
- Lowlight optimized for sufficient details at low light.
- Intelligent AE for people moving in front of a bright background
- Vibrant enhanced contrast, sharpness and saturation

The automatic zoom/focus lens wizard makes it easy for an installer to accurately zoom and focus the camera for both day and night operation. The wizard is activated from the PC or from the on-board camera push button making it easy to choose the workflow that suits best.

The AVF (Automatic Varifocal) feature means that the zoom can be changed without opening the camera. The automatic motorized zoom/focus adjustment with 1:1 pixel mapping ensures the camera is always accurately focused.

### Streams

The innovative multi-streaming feature delivers various H.264 streams together with an M-JPEG stream. These streams facilitate bandwidth-efficient viewing and recording as well as integration with third-party video management systems.

An upright mode can be selected for the second stream. In this mode an image of 400 x 720 (9:16 aspect ratio) is cropped from the full sensor image. When the scene to be monitored is suitable to this mode, the bandwidth and storage requirements are reduced.

### Storage management

Recording management can be controlled by the Bosch Video Recording Manager (VRM) or the camera can use iSCSI targets directly without any recording software.

### Edge recording

The internal MicroSD card slot supports up to 2 TB of storage capacity. A microSD card can be used for local alarm recording. Pre-alarm recording in RAM reduces recording bandwidth on the network, or — if microSD card recording is used — extends the effective life of the storage medium.

### **Intelligent Video Analytics**

The camera uses the latest generation of the Bosch Intelligent Video Analysis (IVA) software. This IVA system is the guard-assistant system of choice when reliable indoor or outdoor video analytics is needed. The state-of-the-art system reliably detects, tracks, and analyzes moving objects while suppressing unwanted alarms from spurious sources in the image. The face detection feature detects faces in the scene and forwards a high quality JPEG image of the best shot of each face when the face disappears from the scene.

Retrospective forensic search capabilities are available remotely from the web browser or the Bosch Video Client.

### **Regions of interest**

Two Regions of Interest (ROI) can be user defined. The remote electronic pan, tilt and zoom controls allow you to select specific areas of the parent image. These regions produce separate streams for remote viewing and recording. These streams, together with the main stream, allow the operator to separately monitor the most interesting part of a scene while still retaining situational awareness.

The IVA Intelligent tracker can also follow objects within the defined regions of interest. The Intelligent tracker can autonomously detect and track moving objects or the user can click on an object which the Intelligent tracker will then follow.

### Aesthetic vandal resistant design

Ideal for indoor or outdoor use, the compact aesthetic design is suitable for installations where housing size and appearance are very important. The cast-aluminum housing, polycarbonate window, and hardened inner liner can withstand the equivalent of 55 kg (120 lbs) of force (IK10). The camera is protected against water and dust to IP66 (NEMA Type 4X) standards. Using the proprietary pan/tilt/rotation mechanism, installers can select the exact field of view. Mounting options are numerous, including surface, wall, corner, and suspended-ceiling mounting.

### **Access Security**

Password protection with three levels and 802.1x authentication is supported. To secure Web browser access, use HTTPS with a SSL certificate stored in the camera. The video and audio communication channels can be independently AES encrypted with 128-bit keys by installing the optional encryption site license.

#### Surveillance software

There are many ways to access the camera's video and IVA-based features: using a web browser, with the Bosch Video Management System, with the Bosch Recording System, with the free-of-charge Bosch Video Client, or with the video security mobile App. The Bosch Video Client PC surveillance software offers a user-friendly interface to support easy installation and configuration. It also provides easy live viewing of multiple cameras, playback, forensic search and export.

Access to IVA metadata is available to integrators via RTSP.

### Video security App

The Bosch video security mobile App has been developed to enable **Anywhere** access to HD surveillance images allowing you to view live images from any location. The App is designed to give you complete control of all your cameras, from panning and tilting to zoom and focus functions. It's like taking your control room with you.

This App, together with the separately available Bosch transcoder, will allow you to fully utilize our dynamic transcoding features so you can play back images even over low-bandwidth connections.

### Hybrid mode

An analog video output enables the camera to operate in hybrid mode. This mode provides simultaneous high resolution HD video streaming and an analog video output via a BNC connector. The hybrid functionality offers an easy migration path from legacy CCTV to a modern IP-based system.

### Connections

The camera conforms to the ONVIF (Open Network Video Interface Forum) Profile S specification. This guarantees interoperability between network video products regardless of manufacturer. For trouble-free network cabling, the camera supports Auto-MDIX which allows the use of straight or cross-over cables. Camera power is supplied via PoE (Power-over-Ethernet) or via the 24 VAC/12 VDC connector. Third-party integrators can easily access the internal feature set of the camera for integration into large projects. Visit the Bosch Integration Partner Program (IPP) website (ipp.boschsecurity.com) for more information.

### Some typical applications

- Tunnels viewing details in bright and dark areas
- Entrances and exits identification with strong backlight
- Traffic capturing moving vehicles at night

### **Certifications and approvals**

### **HD Standards**

Complies with the SMPTE 274M-2008 Standard in:

- Resolution: 1920x1080
- Scan: Progressive
- Color representation: complies with ITU-R BT.709
- Aspect ratio: 16:9
- Frame rate: 25 and 30 frames/s
- Complies with the 296M-2001 Standard in:
  - Resolution: 1280x720
  - Scan: Progressive
  - Color representation: complies with ITU-R BT.709

- Aspect ratio: 16:9

- Frame rate: 25 and 30 frames/s

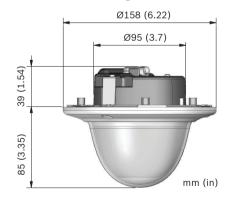
Standards	
Emission	EN 55022 Class B FCC Part 15 Class B
Immunity	EN 50130-4 (PoE, +12 VDC, 24 VAC)* EN 50121-4
Safety	EN 60950-1 UL 60950-1 (2nd edition) CAN/CSA-C 22.2 No. 60950-1
Vibration	Camera with lens as per IEC 60068-2-6 (5 m/s $^2$ , operational)
ONVIF conformance	EN 50132-5-2; IEC 62676-2-3

\* Chapters 7 and 8 (mains voltage supply requirement) are not applicable to the camera. However, if the system in which this camera is used needs to comply with this standard, then any power supplies used must comply with this standard.

Region	Certification
Europe	CE
	CE accessories
USA	UL
	FCC

#### Installation/configuration notes

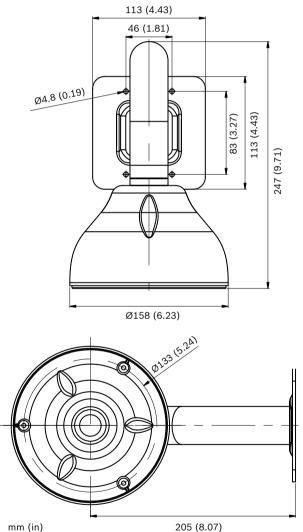
### **Dimensions flush mounting**



### **Dimensions surface mounting**

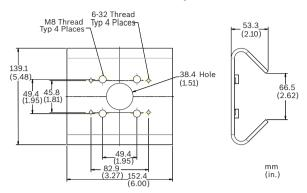


### **VDA-WMT-DOME** –Pendant Wall Mount

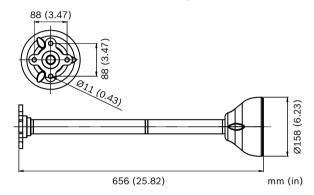


mm (in)

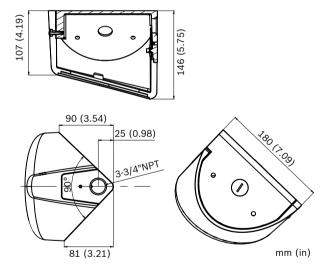
### LTC 9213/01 Pole Mount Adapter



### VDA-PMT-DOME -Pendant Pipe Mount



### **VDA-CMT-DOME** –Corner Mount



### **Technical specifications**

### Electrical

Power Supply	24 VAC 50/60 Hz 12 VDC Power-over-Ethernet 48 VDC nominal
Current Consumption	600 mA (12 VDC) 500 mA (24 VAC) 175 mA (PoE 48 VDC)

Power Consumption	7.2 W
РоЕ	IEEE 802.3af (802.3at Type 1)
Sensor	
Туре	1/3-inch CMOS HD
Pixels	2048 x 1536 (3MP)
Video streams	
Video compression	H.264 (ISO/IEC 14496-10); M- JPEG, JPEG
Streaming	Multiple individually configurable streams in H.264 and M-JPEG, configurable frame rate and bandwidth. Regions of Interest (ROI)
Overall IP Delay	Min. 120 ms, Max. 240 ms
GOP structure	IP, IBP, IBBP
Encoding interval	1 to 30 (25) ips

### Resolutions (H x V)

• 1080p HD	1920 x 1080
<ul> <li>960p HD 4:3 (cropped)</li> </ul>	1280 x 960
• 720p HD	1280 x 720
• D1 4:3 (cropped)	704 x 480
<ul> <li>SD upright (cropped)</li> </ul>	400 x 720
• 480p SD	Encoding: 704 x 480; Displayed: 854 x 480
• 432p SD	768 x 432
• 288p SD	512 x 288
• 240p SD	Encoding: 352 x 240; Displayed: 432 x 240
• 144p SD	256 x 144

Sensitivity (3200 K, scene reflectivity 89%, 30 IRE)

## Lens 3 - 9 mm (F1.2)

Color	0.25 lx (0.025 fc)
Monochrome	0.08 lx (0.008 fc)
Lens 10 - 23 mm (F1.6)	
• Color	0.45 lx (0.045 fc)
Monochrome	0.15 lx (0.015 fc)
Day/Night	Color, Mono, Auto
White Balance	ATW (2500 to 10000K), ATW hold and manual

	Indoor and Outdoor ATW
Shutter	Automatic Electronic Shutter (AES) Fixed (1/30 [1/25] to 1/150000) selectable Default shutter
Backlight compensation	Off/Auto/IntelligentAE
Wide dynamic range	On/off
Noise reduction	Intelligent Dynamic Noise Reduction (iDNR) with separate temporal and spatial adjustments
Contrast enhancement	On/off
Sharpness	Sharpness enhancement level selectable
Dynamic Range	90 dB typical
Privacy Masking	Four independent areas, fully programmable
Video Motion Analysis	Intelligent Video Analysis
Audio	
Standard	AAC G.711, 8kHz sampling rate L16, 16kHz sampling rate
Signal-to-noise ratio	> 50 dB
Audio Streaming	Full duplex / half duplex
Input/output	
Analog Video out	CVBS (PAL/NTSC), 1 Vpp, BNC, 75 Ohm
Analog Video out (service only)	CVBS (PAL/NTSC), 1 Vpp, 2.5 mm jack, 75 Ohm (non-protected)
Audio	1 x mono line in, 1 x mono line out
• signal line in	12 kOhm typical, 1 Vrms max
• signal line out	1 Vrms at 1.5 kOhm typical,
Alarm	2 inputs
<ul> <li>activation voltage</li> </ul>	+5 VDC to +40 VDC (+3.3 VDC with DC-coupled 22 kOhm pull- up resistor)
Relay	1 output
• voltage	30 VAC or +40 VDC Max. Maximum 0.5 A continuous, 10VA
Local Storage	
Internal RAM	10 s pre-alarm recording
Memory card slot	Supports SDHC and SDXC microSD cards

### Software Control

Unit Configuration	Via web browser or Configuration Manager
Software update	Remote programmable
Network	
Protocols	IPv4, IPv6, UDP, TCP, HTTP, HTTPS, RTP/RTCP, IGMP V2/V3, ICMP, ICMPv6, RTSP, FTP, Telnet, ARP, DHCP, SNTP, SNMP (V1, MIB-II), 802.1x, DNS, DNSv6, DDNS, SMTP, iSCSI, UPnP (SSDP), DiffServ (QoS), LLDP, SOAP, Dropbox, CHAP, Digest Authentication.
Encryption	TLS 1.0, SSL, DES, 3DES, AES (optional)
Ethernet	10/100 Base-T, auto-sensing, half/full duplex
Ethernet connector	RJ45
Connectivity	ONVIF Profile S, Auto-MDIX
Optical	
Lens	3 to 9 mm Automatic Varifocal (AVF) SR lens - or – 10 to 23 mm Automatic Varifocal (AVF) SR lens
Adjustment	Motorized zoom/focus
Iris control	Automatic iris control
Viewing angle (3 to 9 mm)	Wide: 83° x 45° (H x V) Tele: 28° x 15° (H x V )
Viewing angle (10 to 23 mm)	Wide: 24° x 13° (H x V) Tele: 10.9° x 6° (H x V )
Mechanical	
Dimensions (D x H)	158 x 124 mm (6.22 x 4.89 in)
Weight	0.85 kg (1.87 lb) 1.28 kg (2.82 lb) with SMB
Mounting	Flush mount or surface mount
Color	White (RAL9010) trim ring with black inner liner
Adjustment range	360º pan, 90º tilt, ±90º twist
Dome bubble	Polycarbonate, clear with UV blocking anti- scratch coating
Trim ring	Aluminum
Environmental	
Operating temperature	$-20.00 \pm 0.00 (-22.00 \pm 0.00)$

Operating temperature	-30 °C to +50 °C (-22 °F to +122 °F)
Cold start temperature	-20 °C (-4 °F )
Storage temperature	-50 °C to +70 °C (-58 °F to +158 °F)

Operating humidity	5% to 93% relative humidity
Storage humidity	Up to 98% relative humidity
Impact protection	EN 50102, IK 10
Water/dust protection	IP66 and NEMA Type 4X
Environmental Test Method	EN50130-5:2011 Alarm systems Part 5 (Class IV Outdoor in general)

### **Ordering information**

### FLEXIDOME HD 1080p HDR VR 3-9 mm IVA

High Dynamic Range, 1/3-inch CMOS, IP Vandal-Resistant Dome Camera, 1080p30, 3-9 mm SR lens, IVA

Order number NIN-932-V03IP

### FLEXIDOME HD 1080p HDR VR 3-9 mm IVA SMB

High Dynamic Range, 1/3-inch CMOS, IP Vandal-Resistant Dome Camera, 1080p30, 3-9 mm SR lens, IVA, SMB

Order number NIN-932-V03IPS

#### FLEXIDOME HD 1080p HDR VR 10-23 mm IVA

High Dynamic Range, 1/3-inch CMOS, IP Vandal-Resistant Dome Camera, 1080p30, 10-23 mm SR lens, IVA

Order number NIN-932-V10IP

#### FLEXIDOME HD 1080p HDR VR 10-23 mm IVA SMB

High Dynamic Range, 1/3-inch CMOS, IP Vandal-Resistant Dome Camera, 1080p30, 10-23 mm SR lens, IVA, SMB

Order number NIN-932-V10IPS

### Accessories

VDA-WMT-DOME Wall Pendant Mount Bracket Wall pendant mount bracket for FlexiDome cameras Order number VDA-WMT-DOME

### VDA-CMT-DOME Corner Mount Bracket

Corner mount bracket for FlexiDome cameras Order number **VDA-CMT-DOME** 

### VDA-PMT-DOME Pendant Pipe Mount Bracket

Pendant pipe mount bracket for FlexiDome cameras Order number **VDA-PMT-DOME** 

### LTC 9213/01 Pole Mount Adapter

Pole mount adapter with stainless steel straps, light gray finish

Order number LTC 9213/01

### VDA-PLEN-DOME In-ceiling Housing for Plenums Kit

FLEXIDOME in-ceiling housing installation kit (plenumrated) for various FLEXIDOME cameras Order number **VDA-PLEN-DOME**  VGA-IC-SP In-ceiling Support Kit for Various Bosch **Dome Cameras** Suspended ceiling support kit for various families of Bosch dome cameras Order number VGA-IC-SP

### UPA-2420-50 Power Supply 220 VAC, 50 Hz, 24 VAC, 20 VA Out Order number UPA-2420-50

UPA-2430-60 Power Supply 120 VAC, 60 Hz, 24 VAC, 30 VA Out Order number UPA-2430-60

UPA-2450-50 Power Supply, 220 V, 50 Hz Indoor, 220 VAC, 50 Hz In; 24 VAC, 50 VA Out Order number UPA-2450-50

#### UPA-2450-60 Power Supply, 120 V, 60 Hz

Indoor, 120 VAC, 60 Hz In; 24 VAC, 50 VA Out Order number UPA-2450-60

### VDA-455TBL Tinted bubble

Tinted bubble for FlexiDome series Order number VDA-455TBL

VDA-455CBL Clear bubble Clear Bubble for FlexiDome series Order number VDA-455CBI

### S1460 Service/Monitor Cable

2.5 mm connector to BNC for analog and IP cameras, 1 m Order number **S1460** 

### **VJT-XTCXF**

VideoJet XTC XF, H.264 video transcoder Order number VJT-XTCXF

#### Surface Mount Box FLEXIDOME VR

Surface Mount Box for FLEXIDOME VR Cameras Order number VDA-455SMB-IP

### **NIN-DMY Dummy Camera**

FLEXIDOME VR family dummy camera Order number NIN-DMY

#### Software Options

#### **BVIP AES 128 Bit Encryption**

BVIP AES 128-bit encryption site license. This license is required only once per installation. It enables encrypted communication between BVIP devices and management stations. Order number MVS-FENC-AES

#### Represented by:

#### Americas:

Bosch Security Systems, Inc. 130 Perinton Parkway Fairport, New York, 14450, USA Phone: +1 800 289 0096 Fax: +1 585 223 9180 security.sales@us.bosch.com www.boschsecurity.us

Europe, Middle East, Africa: Bosch Security Systems B.V. P.O. Box 80002

#### Asia-Pacific: Robert Bosch (SEA) Pte Ltd, Security Systems 5617 BA Eindhoven, The Netherlands 11 Bishan Street 21 Singapore 573943 Phone: +65 6571 2808 Phone: + 31 40 2577 284 Fax: +31 40 2577 330 emea.securitysystems@bosch.com www.boschsecurity.com Fax: +65 6571 2699 apr.securitysystems@bosch.com

www.boschsecurity.asia

© Bosch Security Systems 2013 | Data subject to change without notice 8311572747 | en, V8, 04. Oct 2013

#### China:

Bosch (Shanghai) Security Systems Ltd. 201 Building, No. 333 Fuquan Road North IBP Changning District, Shanghai 200335 China Phone +86 21 22181111 Fax: +86 21 22182398 www.boschsecurity.com.cn

#### America Latina:

Robert Bosch Ltda Security Systems Division Via Anhanguera, Km 98 CEP 13065-900 Campinas, Sao Paulo, Brazil Phone: +55 19 2103 2860 Fax: +55 19 2103 2862 latam.boschsecurity@bosch.com www.boschsecurity.com